

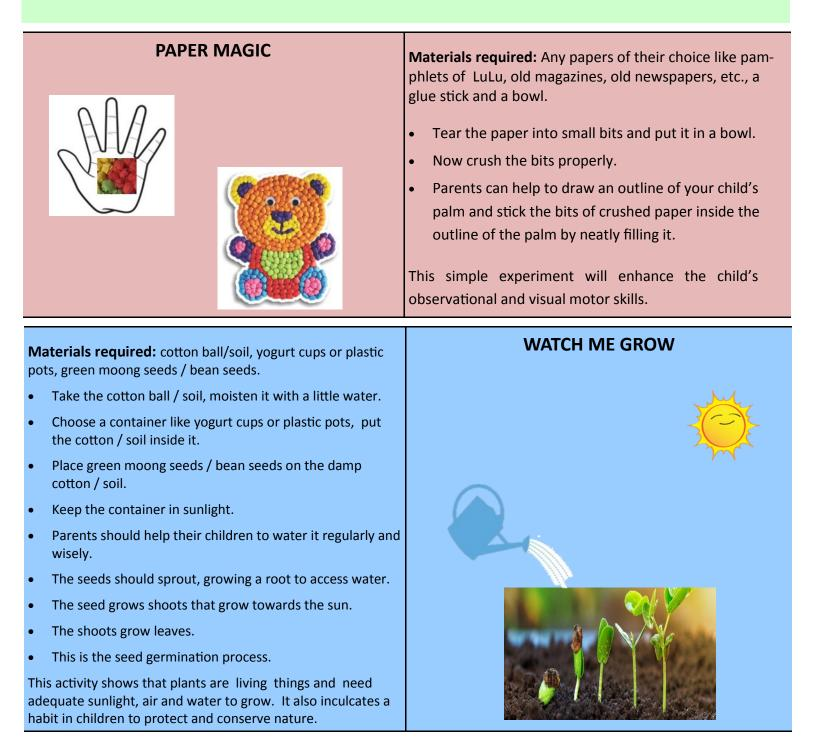
## ISM/PP/KGI-05 Dear Parent,

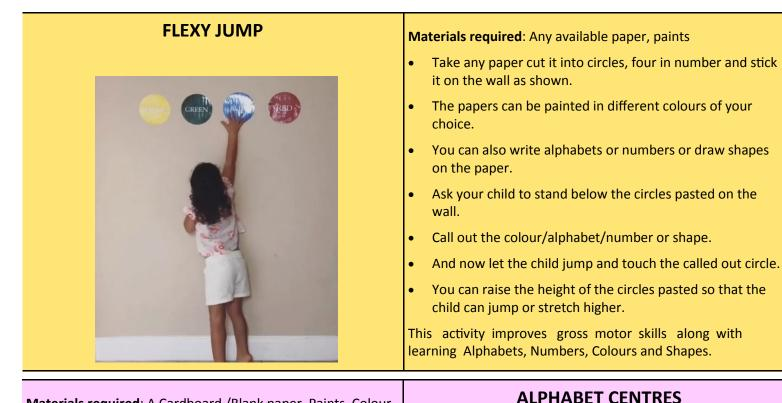
## INDIAN SCHOOL MUSCAT PRE-PRIMARY SECTION ACTIVITIES FOR KGI



The teaching methodology for Pre-Primary section is activity based. Hereby, we provide you with a list of activities that can be conducted at home under the guidance/supervision of parents. These activities can be carried out with the readily available materials at home. The ultimate aim of teaching is also achieved and it will be shared twice a week.

Kindly requesting parents to share photographs of your ward doing the activities.

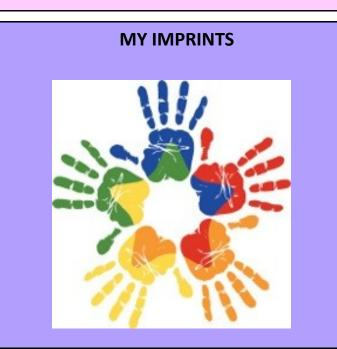




**Materials required**: A Cardboard /Blank paper, Paints, Colour Pencils, Cotton swabs (Q-tip).

- Take a cardboard/blank paper or any paper available at home.
- Write lowercase letters on the paper using different colored pencils.
- Add a bit of each paint matching colors of the letters onto a paper plate and place a Q-tip into each one.
- Encourage the child to trace the letters with the Q-tip and match the paint color to the letter color.

This activity enhances the recognition of colors, eye-hand coordination, fine motor skills, writing skills.



**Materials required:** White paper / any available paper, water based paint of your choice and paint brush.

- Use the paint brush to apply the paint on the palm and fingers of the child.
- Turn the painted palm facing the paper and gently press it on the paper.
- Then remove the hand. Now you can see the imprint of the palm.
- Repeat the above mentioned steps to create a pattern of flower or any design of your choice and let it dry.

This activity enhances knowledge of colours and eyehand coordination.

## ALPHADET CENTRES

